

Suggestion Fittings & Parts

Remark : We reserve the right to change some parts for suitability.

Email: quentin@toto.com

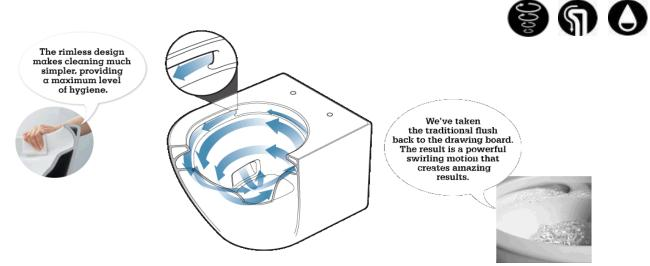
TOTO GREEN CHALLENGE

TOTO Do You Know

Tornado Flush is an integral feature in every new TOTO toilet. This completely new flushing system cleans and flushes both the rim way and bowl in an innovative

It does this by reimagining the way a toilet flushes. Instead of letting water pour down from the rim as in a traditional flush, the Tornado Flush projects three powerful jets of water from inside the bowl. This motion creates a whirlpool effect that cleans the entire surface. As well as cleaning far more thoroughly than any other flush system, it is quiet and water-efficient.

Tornado Flush toilets have a rimless design, so there is no place for dirt and germs to hide, making for a more attractive, more hygienic toilet. It is also much easier to clean because of the CeFiONtect glaze.

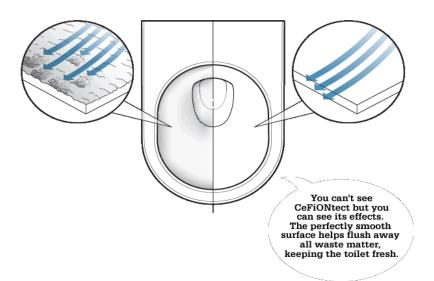


<u>CeFiONtect</u> is a glaze applied to all TOTO ceramic products, leaving them with a long-lasting finish that prevents the build-up matter. of mould, limescale and waste

The nano-technology used in CeFiONtect has redefined the idea of a clean ceramic surface. It's impossible to see with the naked eye, but untreated ceramics have rough, imperfect surfaces. Under a microscope they look like mountain ranges: no matter how much you clean them, bacteria will always build up in their ridges and crevices. With CeFiONtect, we are able to ensure perfectly smooth surfaces to which very little dirt can stick.

Because CeFiONtect is applied before the ceramics are fired, it is far more resilient than glazes applied after firing. In effect it is a longer-lasting shield for surfaces that makes them clean by nature








TOTO Do You Know

Automatic functions opens the toilet lid on approach; as you leave, the toilet automatically activates the Tornado Flush, and the lid closes with a gentle motion. When you sit down, the deodoriser starts automatically.





Integrated, automated technologies make using TOTO products the most convenient, delightful bathroom experience you can imagine.

WASHLET Technology incorporates a unique wand that allows water to be used for personal cleaning in a way that leads to a completely new level of hygiene and comfort. The warm water cleans far more effectively than paper ever could. Its temperature and flow are easily adjusted by remote control, and the wand self-cleans before and after every use. The energy-saving mode can also be activated to increase efficiency.

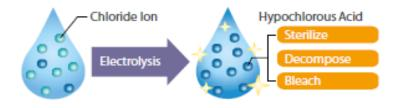
Every aspect of WASHLET Technology, including the angle at which the water flows – with settings for front and rear cleansing – has been refined to perfection. It is the world's most evolved toilet technology; the epitome of how Clean Technology enhances the bathroom experience.

The new WASHLET installs TOTO's latest technology to sterilize toilet bowl. This new feature speads eWater+ to prevent bacteria. Coming with the other TOTO clean technology e.g. rimless design and CeFIONtect, the cleaning function is maximised.

_ewater+

TOTO new WASHLET makes __ewalter tap water by electrolyzed chloride ion. The electrolyzed chloride ion becomes hypochlorous acid which has sanitizing effect.

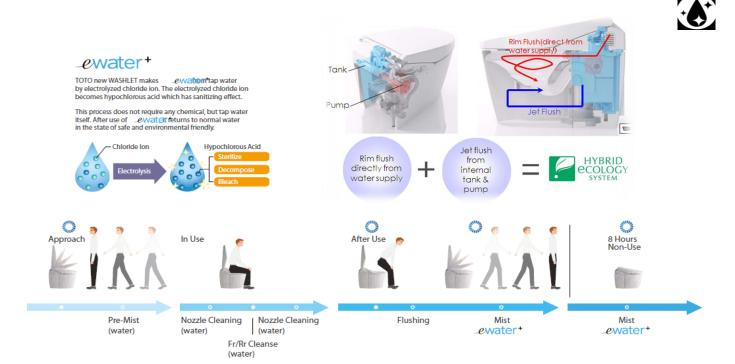
This process does not require any chemical, but tap water itself. After use of *ewater* feturns to normal water in the state of safe and environmental friendly.







The new WASHLET installs TOTO's latest technology to sterilize toilet bowl. This new feature speads eWater+ to prevent bacteria. Coming with the other TOTO clean technology e.g. rimless design and CeFIONtect, the cleaning function is maximised.



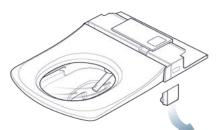
The <u>air purifier</u> ensures that the air around the toilet is kept fresh during and after use by passing it through a powerful, effective filter. The air is sucked in and passed through the filter inside the WASHLET, purifying it and eliminating unpleasant odours.

Once you've been cleansed by the warm water jet,

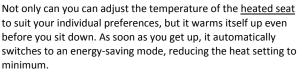
the adjustable dryer will ensure that you end up

feeling freash and clean.





×



The wand system is a technology that utilises water to

provide personal cleaning, ensuring a whole new level of

hygiene. Warm water is, after all, much more effective at

cleaning than toilet paper. The position, temperature and

pressure of the water jet can all be adjusted. After use,

the wand cleans itself automatically.

There's even a smart energy-saving function which automatically adapts itself to daily usage patterns.

The temperature of the seat is automatically reduced at times when the toilet is only used infrequently.

